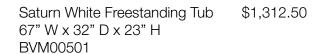



FREESTANDING





Features:

- Made of ABS / Acrylic
- Stainless steel frame
- White linear integral overflow and bottom drain
- Easy to clean
 IAPMO cUPC[®] Certified
- 1 Year Limited Warranty





Mercury White Freestanding Tub \$1,290.45 59" W x 31" D x 27" H BVM00505

Features:

- Made of ABS / Acrylic
- Stainless steel frame
- White linear integral overflow and bottom drain
- Easy to clean
 IAPMO cUPC[®] Certified
- 1 Year Limited Warranty









FREESTANDING






FREESTANDING



Jupiter White Freestanding Tub \$1,276.00 67" W x 32" D x 23" H BVM00503

Features:

- Made of ABS / Acrylic
- Stainless steel frame
- White linear integral overflow and bottom drain
- Easy to clean
- IAPMO cUPC[®] Certified
- 1 Year Limited Warranty








PVC Drain for Freestanding Tubs FLDRAINFC-T-PVC-18 \$156.65

A fast and easy way to install a freestanding tub with less installation time. It is ideal for tight spaces with minimum access and allows easy access for repairs.

Features:

- One piece drain and no metal = no rust
- Union reduced from 2" to 1-1/2"
- Light weight
- Includes test plug and plumbing grease
- The middle cap can be removed to replace the silicone gasket
- The narrow drain base allows for an installation closer to the stud
- The drain is 2-3/4" thick to allow for installations on smaller rafters



Sydney White Tub, 60" W x 30" D x 20" H Left Drain – HYSYD6030ATO-WHI-LH

Features:

- MADE IN THE USA
- Fits a standard 5' alcove opening
- Finished in 1/8" thick layer of deep lustrous acrylic
- Extra thick reinforced fiberglass
- Integral E-Z Level platform facilitates installation
- Non-skid bottom
- Linear integral overflow drain
- Designed with sharp, zen lines and a seamless molded skirt
- Rigid PVC piping
- Self draining pump and system
- Cable waste and overflow
- 99 Year Limited Warranty; 9 Year Limited Warranty on Parts





\$1,828.60



Please Note:

Due to the sloped design of the edges on this tub, the tracks for 6mm and 8mm thick glass bypass doors will fit fully on the lip of the tub. The 10mm Gemini door track will overhang slightly as seen in this photo below. The overhang should be on the interior side of the tub.



ALCOVE



Ensemble White Tub, 60-1/4" x 30-1/8" x 19" (11-1/4 Deep) \$460.03

Left Drain – TS71171110-0 Right Drain – TS71171120-0

- Features:
- Designed with a 16" integral apron
- Durable high-gloss finish provides a smooth, shiny surface that is easy to clean
- Gently sloping for lumbar support
- 2" wainscot allows tile-down installation above bath deck
- Made from solid Vikrell[®] material for strength, durability, and long lasting beauty
 10-Year Limited Warranty
- Please Note: Due to the design of the tub flange,
- this tub is not compatible with glass doors.

Zen White Tub, 60" W x 30" D x 22" H Left Drain – BVBWA6030L Right Drain – BVBWA6030R



Toe-Control Drain Strainer with Round No Hole Faceplate Half Kit Options:

Caramel Bronze	JA537-PVCHK-CB	\$
Matte Black	JA537-PVCHK-MBK	\$
Polished Chrome	JA537-PVCHK-PCH	\$
Satin Nickel	JA537-PVCHK-SN	\$





* Noted items are available only while QuickSHIP stock lasts.





\$838.95



\$251.25 \$198.75 \$127.50 \$146.25 Features:

- Fits a standard 5' alcove opening
- Designed with crisp, clean lines and a seamless molded skirt
- Ergonomic design with 25 degree slope for lumbar support
- Durable high gloss bright white finish provides a shiny surface that is easy to clean
- Made of ABS Acrylic that is vacuum formed acrylic reinforced with fiberglass for a scratch, stain and fade resistant finish
- Built-in 1" tile flange on 3 sides
- IAPMO cUPC® Certified
- Drain sold separately
- 5 Year Limited Warranty



Alexandria, VA | Chantilly, VA | Fairfax, VA | Richmond, VA | Virginia Beach, VA North Bethesda, MD* | Owings Mills, MD* | Greensboro, NC | Raleigh, NC

www.mosaictileco.com





